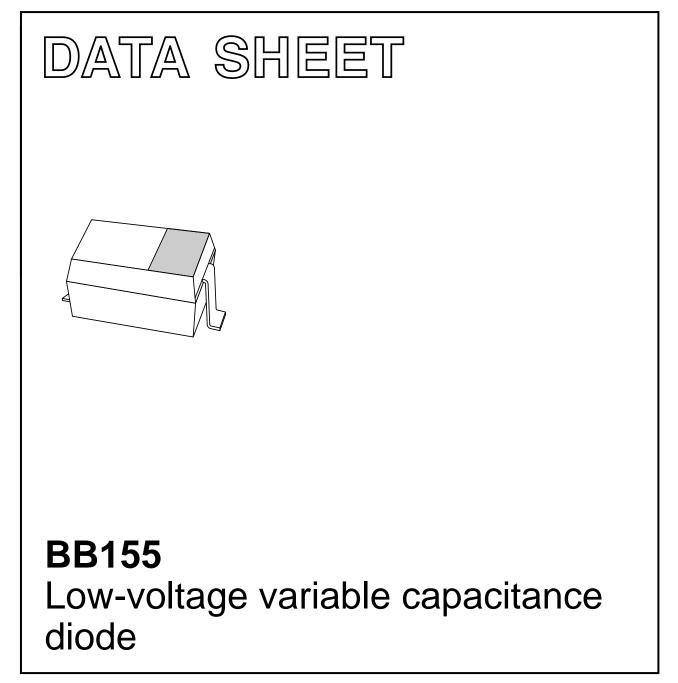
# DISCRETE SEMICONDUCTORS



Product specification File under Discrete Semiconductors, SC01 1996 Sep 20



## Low-voltage variable capacitance diode

## **BB155**

### FEATURES

- Very low capacitance spread
- Excellent linearity
- Low series resistance
- Very small plastic SMD package.

### APPLICATIONS

 Voltage controlled oscillators (VCO), especially in mobile communication equipment.

### DESCRIPTION

The BB155 is a variable capacitance diode, fabricated in planar technology, and encapsulated in the SOD323 very small plastic SMD package.

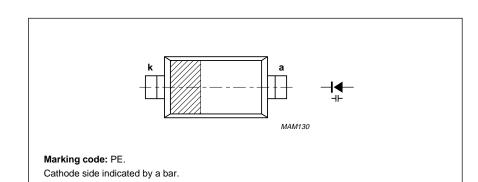


Fig.1 Simplified outline (SOD323) and symbol.

### LIMITING VALUES

In accordance with the Absolute Maximum Rating System (IEC 134).

SYMBOL	PARAMETER	MIN.	MAX.	UNIT
V <sub>R</sub>	continuous reverse voltage	_	10	V
l <sub>F</sub>	continuous forward current	_	20	mA
T <sub>stg</sub>	storage temperature	-55	+150	°C
Tj	operating junction temperature	-55	+125	°C

### **ELECTRICAL CHARACTERISTICS**

 $T_i = 25 \ ^{\circ}C$ ; unless otherwise specified.

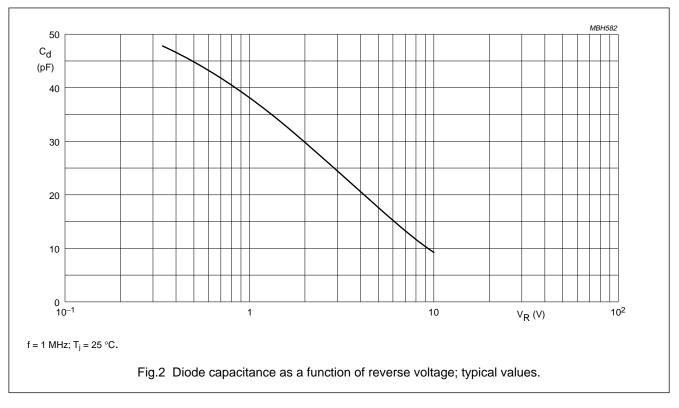
SYMBOL	PARAMETER	CONDITIONS	MIN.	TYP.	MAX.	UNIT
I <sub>R</sub>	reverse current	V <sub>R</sub> = 10 V; see Fig.3	-	-	10	nA
		$V_R$ = 10 V; T <sub>j</sub> = 85 °C; see Fig.3	-	-	200	nA
r <sub>s</sub>	diode series resistance	f = 100 MHz; note 1	_	0.35	0.6	Ω
C <sub>d</sub>	diode capacitance	$V_R$ = 0.34 V; f = 1 MHz; see Figs 2 and 4	45.2	-	49.8	pF
		$V_R$ = 2.82 V; f = 1 MHz; see Figs 2 and 4	24.55	-	26.7	pF

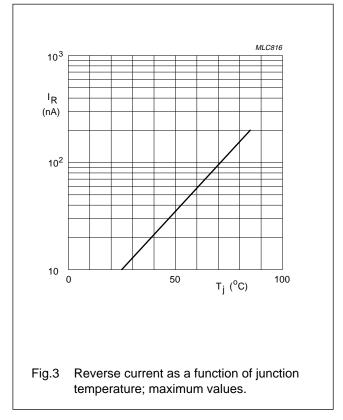
#### Note

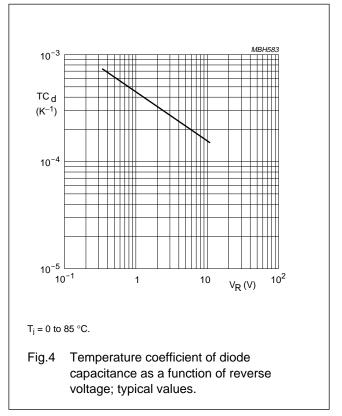
1.  $V_R$  is the value at which  $C_d = 30$  pF.

## Low-voltage variable capacitance diode

### **GRAPHICAL DATA**





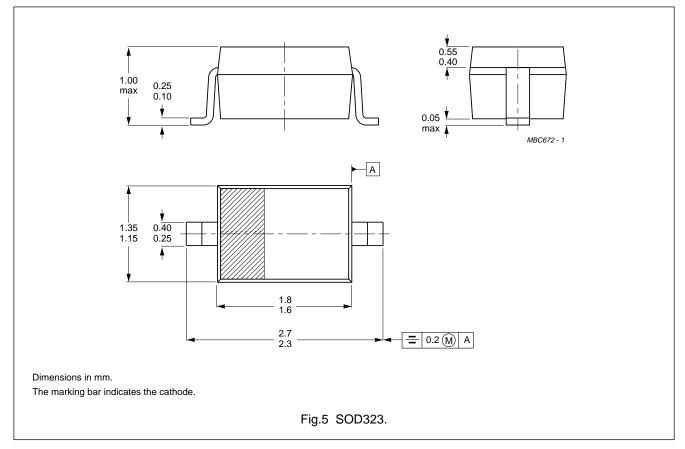


BB155

## Low-voltage variable capacitance diode

## BB155

### PACKAGE OUTLINE



### DEFINITIONS

Data sheet status				
Objective specification	This data sheet contains target or goal specifications for product development.			
Preliminary specification	This data sheet contains preliminary data; supplementary data may be published later.			
Product specification	This data sheet contains final product specifications.			
Limiting values				
Limiting values given are in accordance with the Absolute Maximum Rating System (IEC 134). Stress above one or more of the limiting values may cause permanent damage to the device. These are stress ratings only and operation of the device at these or at any other conditions above those given in the Characteristics sections of the specificatior				

### **Application information**

Where application information is given, it is advisory and does not form part of the specification.

is not implied. Exposure to limiting values for extended periods may affect device reliability.

### LIFE SUPPORT APPLICATIONS

These products are not designed for use in life support appliances, devices, or systems where malfunction of these products can reasonably be expected to result in personal injury. Philips customers using or selling these products for use in such applications do so at their own risk and agree to fully indemnify Philips for any damages resulting from such improper use or sale.