SWITCHMODE™ Power Rectifier DPAK Surface Mount Package

This SWITCHMODE power rectifier which uses the Schottky Barrier principle with a proprietary barrier metal, is designed for use as output rectifiers, free wheeling, protection and steering diodes in switching power supplies, inverters and other inductive switching circuits. This state of the art device has the following features:

- Low Forward Voltage
- 125°C Operating Junction Temperature
- Epoxy Meets UL94, VO at 1/8"
- Guaranteed Reverse Avalanche
- Compact Size
- · Lead Formed for Surface Mount

Mechanical Characteristics

- Case: Epoxy, Molded
- Weight: 0.4 gram (approximately)
- Finish: All External Surfaces Corrosion Resistant and Terminal Leads are Readily Solderable
- Lead and Mounting Surface Temperature for Soldering Purposes: 260°C Max. for 10 Seconds
- Shipped 75 units per plastic tube
- Available in 16 mm Tape and Reel, 2500 units per 13" reel, by adding a "T4" suffix to the part number
- Marking: B835L

MBRD835L

Motorola Preferred Device

SCHOTTKY BARRIER RECTIFIER 8 AMPERES 35 VOLTS



CASE 369A-13 DPAK PLASTIC, STYLE 3

MAXIMUM RATINGS

Rating	Symbol	Value	Unit
Peak Repetitive Reverse Voltage Working Peak Reverse Voltage DC Blocking Voltage	VRRM VRWM VR	35	Volts
Average Rectified Forward Current (At Rated V _R) T _C = +88°C	I _{F(AV)}	8	Amps
Peak Repetitive Forward Current (At Rated V _R , Square Wave, 20 kHz) T _C = +80°C	IFRM	16	Amps
Non–Repetitive Peak Surge Current (Surge applied at rated load conditions halfwave, single phase, 60 Hz)	IFSM	75	Amps
Repetitive Avalanche Current (Current Decaying Linearly to Zero in 1 μs, Frequency Limited by T _{Jmax})	l _{AR}	2	Amps
Storage Temperature	T _{stg}	-65 to +150	°C
Operating Junction Temperature	TJ	-65 to +125	°C
Voltage Rate of Change (Rated V _R)	dv/dt	10,000	V/μs

THERMAL CHARACTERISTICS

Thermal Resistance — Junction to Case	$R_{\theta JC}$	6	°C/W
Thermal Resistance — Junction to Ambient ⁽¹⁾	$R_{\theta,JA}$	80	°C/W

ELECTRICAL CHARACTERISTICS

Maximum Instantaneous Forward Voltage ⁽²⁾	(i _F = 8 Amps, T _C = +25°C) (i _F = 8 Amps, T _C = +125°C)	VF	0.51 0.41	Volts
Maximum Instantaneous Reverse Current(2)	(Rated dc Voltage, T _C = +25°C) (Rated dc Voltage, T _C = +100°C)	I _R	1.4 35	mA

- (1) Rating applies when surface mounted on the minimum pad size recommended.
- (2) Pulse Test: Pulse Width = 300 μ s, Duty Cycle \leq 2%.

SWITCHMODE is a trademark of Motorola, Inc.

Preferred devices are Motorola recommended choices for future use and best overall value.

Rev 1



TYPICAL CHARACTERISTICS

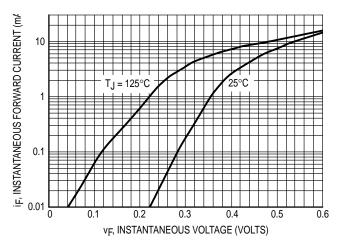


Figure 1. Maximum Forward Voltage

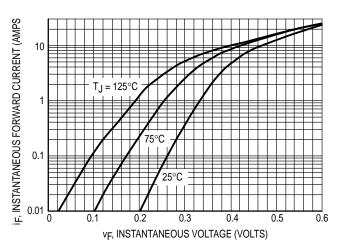


Figure 2. Typical Forward Voltage

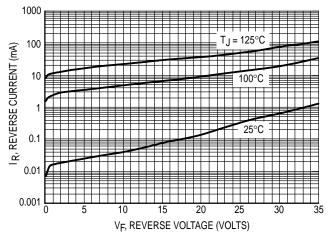


Figure 3. Maximum Reverse Current

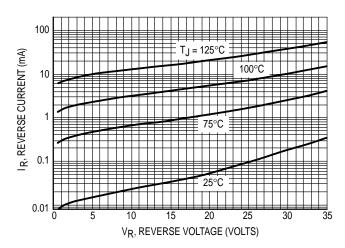


Figure 4. Typical Reverse Current

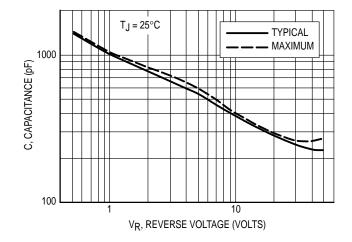


Figure 5. Maximum and Typical Capacitance

2 Rectifier Device Data

TYPICAL CHARACTERISTICS

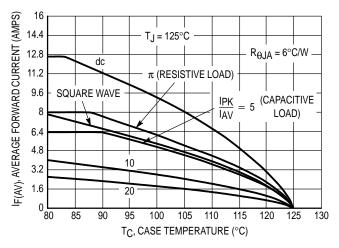
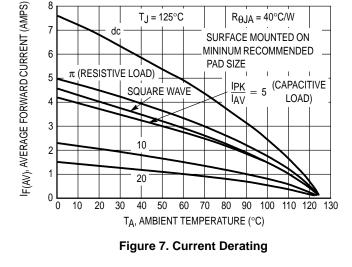


Figure 6. Current Derating, Infinite Heatsink



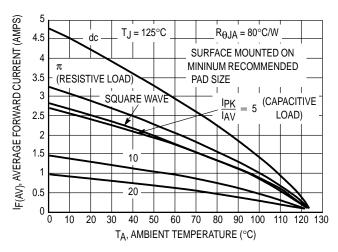


Figure 8. Current Derating, Free Air

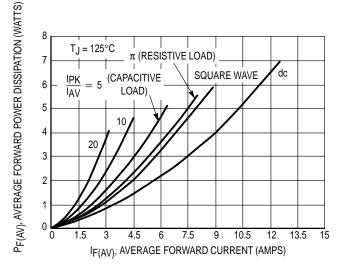
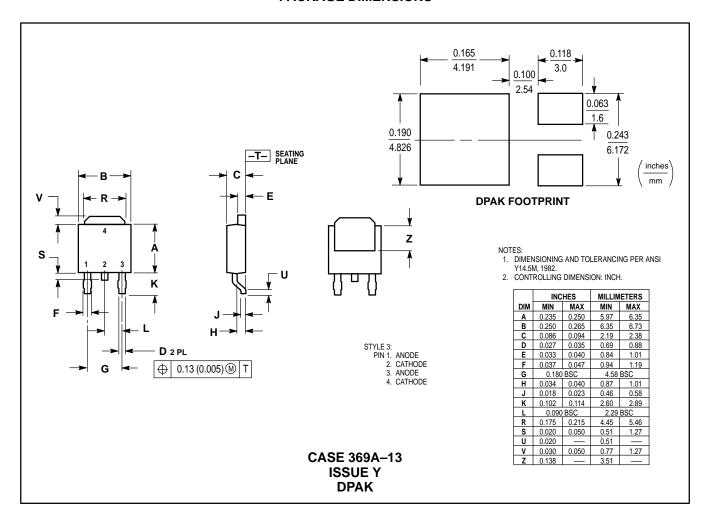


Figure 9. Forward Power Dissipation

Rectifier Device Data 3

PACKAGE DIMENSIONS



Motorola reserves the right to make changes without further notice to any products herein. Motorola makes no warranty, representation or guarantee regarding the suitability of its products for any particular purpose, nor does Motorola assume any liability arising out of the application or use of any product or circuit, and specifically disclaims any and all liability, including without limitation consequential or incidental damages. "Typical" parameters which may be provided in Motorola data sheets and/or specifications can and do vary in different applications and actual performance may vary over time. All operating parameters, including "Typicals" must be validated for each customer application by customer's technical experts. Motorola does not convey any license under its patent rights nor the rights of others. Motorola products are not designed, intended, or authorized for use as components in systems intended for surgical implant into the body, or other applications intended to support or sustain life, or for any other application in which the failure of the Motorola product could create a situation where personal injury or death may occur. Should Buyer purchase or use Motorola products for any such unintended or unauthorized application, Buyer shall indemnify and hold Motorola and its officers, employees, subsidiaries, affiliates, and distributors harmless against all claims, costs, damages, and expenses, and reasonable attorney fees arising out of, directly or indirectly, any claim of personal injury or death associated with such unintended or unauthorized use, even if such claim alleges that Motorola was negligent regarding the design or manufacture of the part. Motorola and Are registered trademarks of Motorola, Inc. Motorola, Inc. is an Equal Opportunity/Affirmative Action Employer.

How to reach us:

USA/EUROPE/Locations Not Listed: Motorola Literature Distribution; P.O. Box 5405, Denver, Colorado 80217. 303–675–2140 or 1–800–441–2447

Mfax™: RMFAX0@email.sps.mot.com – TOUCHTONE 602–244–6609 INTERNET: http://Design–NET.com

Mfax is a trademark of Motorola, Inc.

JAPAN: Nippon Motorola Ltd.; Tatsumi–SPD–JLDC, 6F Seibu–Butsuryu–Center, 3–14–2 Tatsumi Koto–Ku, Tokyo 135, Japan. 81–3–3521–8315

ASIA/PACIFIC: Motorola Semiconductors H.K. Ltd.; 8B Tai Ping Industrial Park, 51 Ting Kok Road, Tai Po, N.T., Hong Kong. 852–26629298



MBRD835L/D