TEMIC

TELEFUNKEN Semiconductors

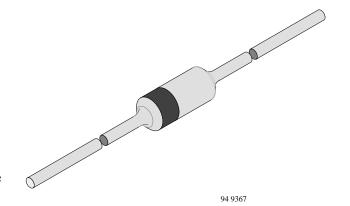
Silicon PIN Diodes

Features

• Wide frequency range 10 MHz to 1 GHz

Applications

Current controlled HF resistance in adjustable attenuators



Absolute Maximum Ratings

 $T_i = 25^{\circ}C$

Parameter	Test Conditions	Туре	Symbol	Value	Unit
Reverse voltage			V_R	30	V
Forward current			I_{F}	50	mA
Junction temperature			T_j	125	°C
Storage temperature range	_		T _{stg}	−55+125	°C

Maximum Thermal Resistance

 $T_i = 25^{\circ}C$

Parameter	Test Conditions		Value	Unit	
Junction ambient	1=4mm, T _L =constant	R_{thJA}	350	K/W	

Characteristics

 $T_i = 25^{\circ}C$

Parameter	Test Conditions	Type	Symbol	Min	Тур	Max	Unit
Forward voltage	I _F =20mA		V_{F}			1	V
Reverse current	$V_R=30 \text{ V}$		I_R			50	nA
Diode capacitance	f=100MHz, V _R =0		C_{D}			0.5	pF
Differential forward resistance	f=100MHz, I _F =1.5mA		r_{f}			50	Ω
Reverse impedance	f=100MHz, V _R =0	BA479G	Z _r	5			kΩ
		BA479S	z _r	9			kΩ
Minority carrier lifetime	I _F =10mA, I _R =10mA		τ		4		μs

Rev. A1: 12.12.1994

Typical Characteristics $(T_j = 25^{\circ}C \text{ unless otherwise specified})$

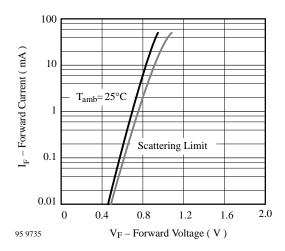


Figure 1 : Forward Current vs. Forward Voltage

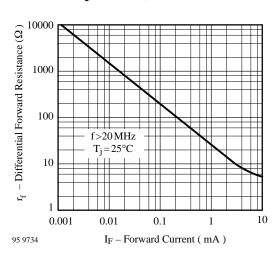


Figure 2: Differential Forward Resistance vs. Forward Current

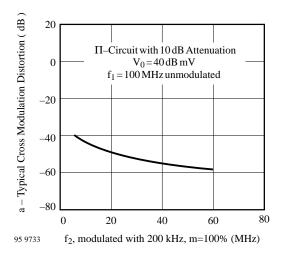
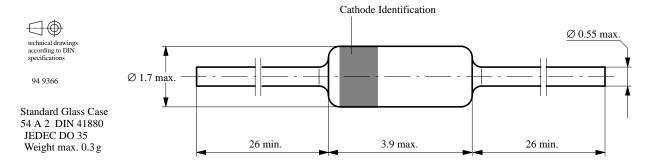


Figure 3: Typical Cross Modulation Distortion vs. Frequency f2

Dimensions in mm



2 Rev. A1: 12.12.1994



TELEFUNKEN Semiconductors

OZONE DEPLETING SUBSTANCES POLICY STATEMENT

It is the policy of TEMIC TELEFUNKEN microelectronic GmbH to

- 1. Meet all present and future national and international statutory requirements and
- 2. Regularly and continuously improve the performance of our products, processes, distribution and operating systems with respect to their impact on the health and safety of our employees and the public, as well as their impact on the environment.

Of particular concern is the control or elimination of releases into the atmosphere of those substances which are known as ozone depleting substances (ODSs).

The Montreal Protocol (1987) and its London Amendments (1990) will soon severely restrict the use of ODSs and forbid their use within the next ten years. Various national and international initiatives are pressing for an earlier ban on these substances.

TEMIC TELEFUNKEN microelectronic GmbH semiconductor division has been able to use its policy of continuous improvements to eliminate the use of any ODSs listed in the following documents.

- 1. Annex A, B and list of transitional substances of the Montreal Protocol and the London Amendments respectively
- 2. Class I and II ozone depleting substances in the Clean Air Act Amendments of 1990 by the Environmental Protection Agency (EPA) in the USA and
- 3. Council Decision 88/540/EEC and 91/690/EEC Annex A, B and C (transitional substances) respectively.

TEMIC can certify that our semiconductors are not manufactured with and do not contain ozone depleting substances.

We reserve the right to make changes to improve technical design without further notice.

Parameters can vary in different applications. All operating parameters must be validated for each customer application by the customer. Should the buyer use TEMIC products for any unintended or unauthorized application, the buyer shall indemnify TEMIC against all claims, costs, damages, and expenses, arising out of, directly or indirectly, any claim of personal damage, injury or death associated with such unintended or unauthorized use.

TEMIC TELEFUNKEN microelectronic GmbH, P.O.B. 3535, D-74025 Heilbronn, Germany Telephone: 49 (0)7131 67 2831, Fax Number: 49 (0)7131 67 2423

Rev. A1: 12.12.1994