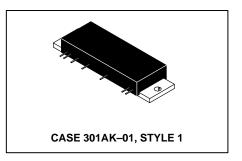
The RF Line Microwave Bipolar Power Amplifier

 Specified 26 Volt Characteristics: RF Output Power: 15 Watts RF Power Gain: 31 dB Typ Efficiency: 25% Min

• 50 Ohm Input/Output System

MHW1915

15 W 1930-1990 MHz RF POWER AMPLIFIER



MAXIMUM RATINGS

Rating	Symbol	Value	Unit
DC Supply Voltage	٧s	28	Vdc
DC Bias Voltage	VB	5.5	Vdc
RF Input Power	Pin	17	dBm
RF Output Power	Pout	23	W
Operating Case Temperature Range	TC	-30 to +85	°C
Storage Temperature Range	T _{stg}	-30 to +100	°C

ELECTRICAL CHARACTERISTICS ($V_S = 26 \text{ Vdc}$; $V_{BIAS} = 5 \text{ Vdc}$; $T_C = +25^{\circ}\text{C}$; 50 Ω system)

Characteristic	Symbol	Min	Тур	Max	Unit	
Frequency Range	BW	1930	_	1990	MHz	
Total Quiescent Current (Pin = 0 mW)	Iq	_	300	_	mA	
Power Gain (P _{out} = 15 W) (1)	Gp	29	31	_	dB	
Output Power at 1 dB Compression	P1dB	15	_	_	Watts	
Efficiency (1 dB Compression Power)	η	25	_	_	%	
Input VSWR (Pout = 15 W)	VSWRIN	_	_	2:1	_	
Ripple (P _{out} = 15 W)	Rp	_	1	_	dB	
Load Mismatch Stress (P _{Out} = 15 W; Load VSWR = 2:1; at All Phase Angles)	Ψ	No Degradation in Output Power				
Stability (Pout = 1 mW – 15 W; Load VSWR = 2:1; at All Phase Angles except Harmonics)	_	All Spurious Outputs More than 60 dB Below Desired Signal				
Stability (P _{Out} = 1 mW – 15 W; Load VSWR = 2:1; f = 1930 – 1990 MHz; at All Phase Angles)	_	All Spurious Outputs Typically Lower than -36 dBm				

(1) Adjust Pin for specified Pout.



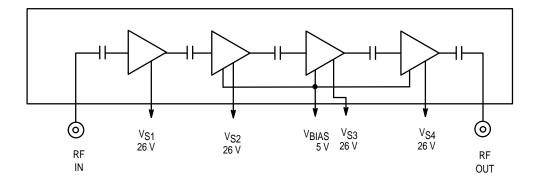
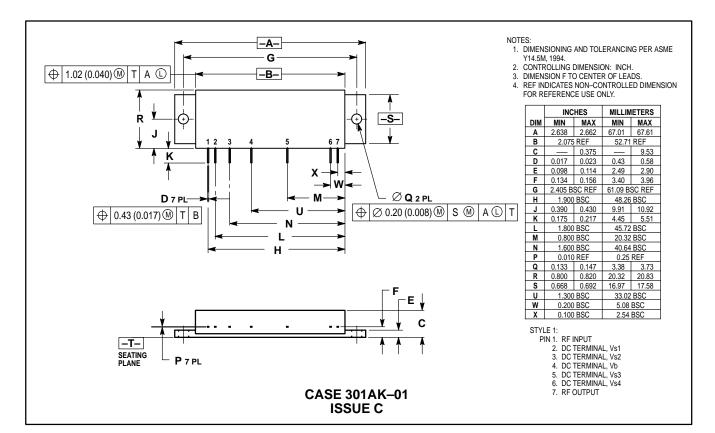


Figure 1. Internal Diagram

PACKAGE DIMENSIONS



Motorola reserves the right to make changes without further notice to any products herein. Motorola makes no warranty, representation or guarantee regarding the suitability of its products for any particular purpose, nor does Motorola assume any liability arising out of the application or use of any product or circuit, and specifically disclaims any and all liability, including without limitation consequential or incidental damages. "Typical" parameters which may be provided in Motorola data sheets and/or specifications can and do vary in different applications and actual performance may vary over time. All operating parameters, including "Typicals" must be validated for each customer application by customer's technical experts. Motorola does not convey any license under its patent rights nor the rights of others. Motorola products are not designed, intended, or authorized for use as components in systems intended for surgical implant into the body, or other applications intended to support or sustain life, or for any other application in which the failure of the Motorola product could create a situation where personal injury or death may occur. Should Buyer purchase or use Motorola products for any such unintended or unauthorized application, Buyer shall indemnify and hold Motorola and its officers, employees, subsidiaries, affiliates, and distributors harmless against all claims, costs, damages, and expenses, and reasonable attorney fees arising out of, directly or indirectly, any claim of personal injury or death associated with such unintended or unauthorized use, even if such claim alleges that Motorola was negligent regarding the design or manufacture of the part. Motorola and manufacture of the part. Motor

Mfax is a trademark of Motorola, Inc.

How to reach us:

USA/EUROPE/Locations Not Listed: Motorola Literature Distribution; JAPAN: Nippon Motorola Ltd.: SPD, Strategic Planning Office, 141, P.O. Box 5405, Denver, Colorado 80217. 1–303–675–2140 or 1–800–441–2447 4–32–1 Nishi–Gotanda, Shagawa–ku, Tokyo, Japan. 03–5487–8488

Customer Focus Center: 1-800-521-6274

Mfax™: RMFAX0@email.sps.mot.com - TOUCHTONE 1-602-244-6609
Motorola Fax Back System - US & Canada ONLY 1-800-774-1848 - http://sps.motorola.com/mfax/

ASIA/PACIFIC: Motorola Semiconductors H.K. Ltd.; 8B Tai Ping Industrial Park, 51 Ting Kok Road, Tai Po, N.T., Hong Kong. 852-26629298

HOME PAGE: http://motorola.com/sps/



MHW1915/D